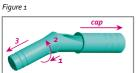
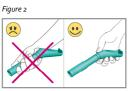


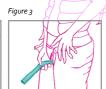
Manual

1. Open WoPeeH (Fig. 1)

Remove the cap from the inlet opening; pull (1), twist (2) and pull (3) the front part until fully opened.







2. Open your pants

Open your zipper and push your panties aside or down (don't lower your trousers during use)

3. Place WoPeeH (Fig. 2)

Hold WoPeeH-pocket with one hand and slide it into your panties. Place the inlet opening securely fully against your body. Push the backside just behind your vagina against the skin.

Urinate (Fig. 3)
Direct the outlet down and straight forward and urinate. *1)

5. Wipe dry

When you are done, slide the backside carefully along your body to remove left over droplets.

*1) If you are not able to urinate it is possible you are pushing too hard or you may have placed your WoPeeH too far to the front: reduce pressure or slide your WoPeeH a little backwards and try again.

www.wopeeh.nl

Important!

Note:

Note: Please open your WoPeeH gentle because too much

force may damage the pin in front part.

Note: We recommend that you try out WoPeeH-pocket in a

familiar environment (say bathtub or shower).

Pay attention to the discharge of the last urine. You may have to practice a few times before you are

able to empty your bladder completely.

Note: WoPeeH-pocket is only suitable for **external use**.

Note: WoPeeH-pocket is not a children's toy!

Cleaning your WoPeeH

It is recommended that you wash or rinse your WoPeeH and the cap immediately after use with clean water. If there is no clean water available: shake out well and close for transportation. Clean always as soon as possible. Use a mild detergent regularly.

Storing your WoPeeH

If you don't use your WoPeeH for a longer period of time: clean your WoPeeH and the cap and dry well before storing. Store preferably in an opened position.

Available colors



WoPeeH-pocket

Is a urinary device that can be closed with a cap. Is meant for your personal hygiene Is easy to clean to ensure you can use it many times. Is made of an environmentally friendly plastic. *2)

^{*2)} Polypropylene can be recycled and when burned causes no harmful emissions.



www.wopeeh.nl ©2013-2020 2B-OK